

订购热线: 4008-898-798

Anti-GREB1 antibody

Cat. No. ml261732

Package 25 μ l/100 μ l/200 μ l

Storage -20°C, pH7.4 PBS, 0.05% NaN3, 40% Glycerol

Product overview

Description Anti-GREB1 rabbit polyclonal antibody

Applications ELISA, IHC

Immunogen Synthetic peptide of human GREB1

Reactivity Human, Mouse

Content 1 mg/ml Host species Rabbit

Ig classImmunogen-specific rabbit IgGPurificationAntigen affinity purification

Target information

Symbol GREB1

Full name growth regulation by estrogen in breast cancer 1

Synonyms

Swissprot Q4ZG55

Target Background

This gene is an estrogen-responsive gene that is an early response gene in the estrogen receptor-regulated pathway. It is thought to play an important role in hormone-responsive tissues and cancer. Three alternatively spliced transcript variants encoding distinct isoforms have been found for this gene.



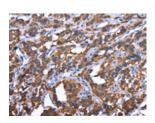
订购热线: 4008-898-798

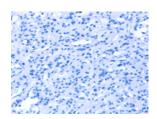
Applications

Immunohistochemistry

Predicted cell location: Cytoplasm Positive control: Human thyroid cancer

Recommended dilution: 50-200





The image on the left is immunohistochemistry of paraffin-embedded Human thyroid cancer tissue using ml261732(GREB1 Antibody) at dilution 1/50, on the right is treated with synthetic peptide. (Original magnification: ×200)

ELISA

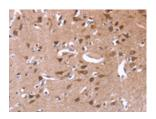
Recommended dilution: 2000-5000

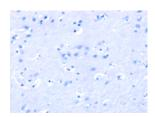
联系电话: 4008-898-798, 021-61725725

联系QQ: 2881505695, 2881505696

邮箱: mlbio_cn@yeah.net 网址: www.mlbio.cn

Predicted cell location: Cytoplasm Positive control: Human brain Recommended dilution: 50-200





The image on the left is immunohistochemistry of paraffin-embedded Human brain tissue using ml261732(GREB1 Antibody) at dilution 1/50, on the right is treated with synthetic peptide. (Original magnification: ×200)