

订购热线: 4008-898-798

Anti-JUNB antibody

Cat. No. ml262859

Package 25 μl/100 μl/200 μl

Storage -20°C, pH7.4 PBS, 0.05% NaN3, 40% Glycerol

Product overview

Description Anti-JUNB rabbit polyclonal antibody

Applications ELISA, IHC

Immunogen Synthetic peptide of human JUNB

Reactivity Human, Mouse, Rat

Content0.7 mg/mlHost speciesRabbit

Ig classImmunogen-specific rabbit IgGPurificationAntigen affinity purification

Target information

Symbol JUNB

Full name jun B proto-oncogene

SynonymsAP-1SwissprotP17275

Target Background

Transcription factor involved in regulating gene activity following the primary growth factor response. Binds to the DNA sequence 5'-TGA[CG]TCA-3'.

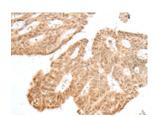


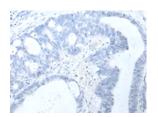
订购热线: 4008-898-798

Applications

Immunohistochemistry

Predicted cell location: Nucleus Positive control: Human gastric cancer Recommended dilution: 25-100



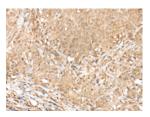


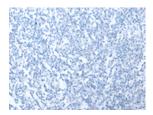
The image on the left is immunohistochemistry of paraffin-embedded Human gastric cancer tissue using ml262859(JUNB Antibody) at dilution 1/20, on the right is treated with synthetic peptide. (Original magnification: ×200)

Predicted cell location: Nucleus

Positive control: Human cervical cancer

Recommended dilution: 25-100





The image on the left is immunohistochemistry of paraffin-embedded Human cervical cancer tissue using ml262859(JUNB Antibody) at dilution 1/20, on the right is treated with synthetic peptide. (Original magnification: ×200)

ELISA

Recommended dilution: 5000-10000

联系电话: 4008-898-798, 021-61725725

联系QQ: 2881505695, 2881505696

邮箱: mlbio_cn@yeah.net 网址: www.mlbio.cn