

## Anti-FKBP5 antibody

 Cat. No.
 ml263920

 Package
 25 μl/100 μl/200 μl

 Storage
 -20°C, pH7.4 PBS, 0.05% NaN3, 40% Glycerol

Anti-FKBP5 rabbit polyclonal antibody
ELISA, IHC
Synthetic peptide of human FKBP5
Human
1.5 mg/ml
Rabbit
Immunogen-specific rabbit IgG
Antigen affinity purification
FKBP5
FK506 binding protein 5
P54; AIG6; FKBP51; FKBP54; PPlase; Ptg-10

Q13451

## Target Background

Swissprot

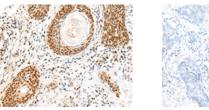
The protein encoded by this gene is a member of the immunophilin protein family, which play a role in immunoregulation and basic cellular processes involving protein folding and trafficking. This encoded protein is a cis-trans prolyl isomerase that binds to the immunosuppressants FK506 and rapamycin. It is thought to mediate calcineurin inhibition. It also interacts functionally with mature hetero-oligomeric progesterone receptor complexes along with the 90 kDa heat shock protein and P23 protein. This gene has been found to have multiple polyadenylation sites. Alternative splicing results in multiple transcript variants.

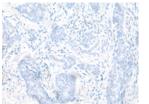


订购热线: 4008-898-798

## Applications Immunohistochemistry

Predicted cell location: Nucleus Positive control: Human esophagus cancer Recommended dilution: 50-300



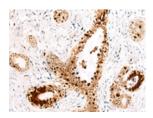



The image on the left is immunohistochemistry of paraffin-embedded Human esophagus cancer tissue using ml263920(FKBP5 Antibody) at dilution 1/50, on the right is treated with synthetic peptide. (Original magnification: ×200)

## ELISA

Recommended dilution: 5000-10000

Predicted cell location: Nucleus Positive control: Human breast cancer Recommended dilution: 50-300





The image on the left is immunohistochemistry of paraffin-embedded Human breast cancer tissue using ml263920(FKBP5 Antibody) at dilution 1/50, on the right is treated with synthetic peptide. (Original magnification: ×200)

- 联系电话: 4008-898-798, 021-61725725
- 联系QQ: 2881505695,2881505696、
- 邮箱: mlbio\_cn@yeah.net 网址: www.mlbio.cn