

订购热线: 4008-898-798

Anti-AMACR antibody

Cat. No. ml120205

Package 25 μl/100 μl/200 μl

Storage -20°C, pH7.4 PBS, 0.05% NaN3, 40% Glycerol

Product overview

Description Anti-AMACR rabbit polyclonal antibody

Applications ELISA, WB, IHC

Immunogen Fusion protein of human AMACR

ReactivityHumanContent0.1 mg/mlHost speciesRabbit

Ig classImmunogen-specific rabbit IgGPurificationAntigen affinity purification

Target information

Symbol AMACR

Full namealpha-methylacyl-CoA racemaseSynonymsRM; RACE; CBAS4; AMACRD

Swissprot Q9UHK6

Target Background

This gene encodes a racemase. The encoded enzyme interconverts pristanoyl-CoA and C27-bile acylCoAs between their (R)- and (S)-stereoisomers. The conversion to the (S)-stereoisomers is necessary for degradation of these substrates by peroxisomal beta-oxidation. Encoded proteins from this locus localize to both mitochondria and peroxisomes. Mutations in this gene may be associated with adult-onset sensorimotor neuropathy, pigmentary retinopathy, and adrenomyeloneuropathy due to defects in bile acid synthesis. Alternatively spliced transcript variants have been described. Read-through transcription also exists between this gene and the upstream neighboring C1QTNF3 (C1q and tumor necrosis factor related protein 3) gene.



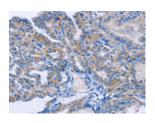
订购热线: 4008-898-798

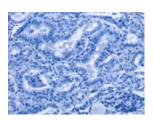
Applications

Immunohistochemistry

Predicted cell location: Cytoplasm Positive control: Human thyroid cancer

Recommended dilution: 25-100





The image on the left is immunohistochemistry of paraffin-embedded Human thyroid cancer tissue using ml120205(AMACR Antibody) at dilution 1/30, on the right is treated with fusion protein. (Original magnification: ×200)

Western blotting

Predicted band size:42 kDa

Positive control: A549 and Jurkat cells Recommended dilution: 500-2000

Gel: 8%SDS-PAGE


Lysate: 40 µg

Lane 1-2: A549 cells, Jurkat cells

Primary antibody: ml120205(AMACR Antibody) at dilution 1/350
Secondary antibody: Goat anti-robbit InC at 4,0000, in it

Secondary antibody: Goat anti rabbit IgG at 1/8000 dilution

Exposure time: 15 seconds



ELISA

Recommended dilution: 2000-5000

联系电话: 4008-898-798, 021-61725725

联系QQ: 2881505695, 2881505696

邮箱: mlbio cn@yeah.net

网址: www.mlbio.cn