

订购热线: 4008-898-798

Anti-HDHD2 antibody

Cat. No. ml123974

Package 25 μl/100 μl/200 μl

Storage -20°C, pH7.4 PBS, 0.05% NaN3, 40% Glycerol

Product overview

Description Anti-HDHD2 rabbit polyclonal antibody

Applications ELISA, WB, IHC

ImmunogenFull length fusion proteinReactivityHuman, Mouse, Rat

Content0.8 mg/mlHost speciesRabbit

Ig classImmunogen-specific rabbit IgGPurificationAntigen affinity purification

Target information

Symbol HDHD2

Full name haloacid dehalogenase-like hydrolase domain containing 2

Synonyms HEL-S-301; 3110052N05Rik

Swissprot Q9H0R4

Target Background

HDHD2 (haloacid dehalogenase-like hydrolase domain containing 2) is also known as DKFZp564D1378 and is a 259 amino acid protein that is expressed as two isoforms produced by alternative splicing. HDHD2 belongs to the HAD-like hydrolase superfamily, which contains a group of hydrolase enzymes



订购热线: 4008-898-798

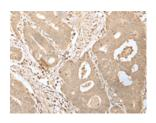
Applications

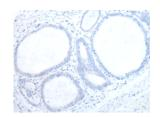
Immunohistochemistry

Predicted cell location: Cytoplasm and Nucleus

Positive control: Human gastric cancer

Recommended dilution: 30-150





The image on the left is immunohistochemistry of paraffinembedded Human gastric cancer tissue using ml123974(HDHD2 Antibody) at dilution 1/40, on the right is treated with fusion protein. (Original magnification: ×200)

Western blotting

Predicted band size:29 kDa

Positive control:293T and 231 cell lysates

Recommended dilution: 500-2000

Gel: 12%SDS-PAGE

Lysate: 40 µg

Lane 1-2: 293T and 231 cell lysates

elisakii or Primary antibody: ml123974(HDHD2 Antibody) at dilution 1/400

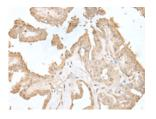
Secondary antibody: Goat anti rabbit IgG at 1/8000 dilution

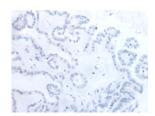
Exposure time: 20 seconds

Predicted cell location: Cytoplasm and Nucleus

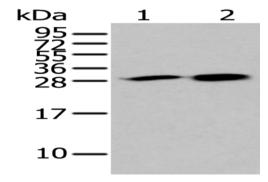
Positive control: Human thyroid cancer

Recommended dilution: 30-150





The image on the left is immunohistochemistry of paraffin-embedded Human thyroid cancer tissue using ml123974(HDHD2 Antibody) at dilution 1/40, on the right is treated with fusion protein. (Original magnification: ×200)



ELISA

Recommended dilution: 5000-10000

联系电话: 4008-898-798, 021-61725725

联系QQ: 2881505695, 2881505696

邮箱: mlbio cn@yeah.net

网址: www.mlbio.cn