

订购热线: 4008-898-798

Anti-USP3 antibody

Cat. No. ml124190

Package 25 μl/100 μl/200 μl

Storage -20°C, pH7.4 PBS, 0.05% NaN3, 40% Glycerol

Product overview

Description Anti-USP3 rabbit polyclonal antibody

Applications ELISA, WB, IHC

Immunogen Fusion protein of human USP3

ReactivityHuman, MouseContent0.5 mg/mlHost speciesRabbit

Ig classImmunogen-specific rabbit IgGPurificationAntigen affinity purification

Target information

Symbol USP3

Full name ubiquitin specific peptidase 3

Synonyms UBP; SIH003
Swissprot Q9Y6I4

Target Background

USP3 (ubiquitin specific peptidase 3), also known as UBP or SIH003, is a 520 amino acid protein that contains one UBP-type zinc finger and belongs to the peptidase C19 family. Expressed ubiquitously with highest levels present in pancreas, USP3 catalyzes the conversion of a ubiquitin C-terminal thioester to a free ubiquitin and a thiol. The gene encoding USP3 maps to human chromosome 15, which houses over 700 genes and comprises nearly 3% of the human genome.



订购热线: 4008-898-798

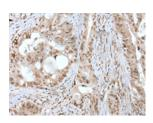
Applications

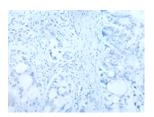
Immunohistochemistry

Predicted cell location: Nucleus

Positive control: Human colorectal cancer

Recommended dilution: 40-200





The image on the left is immunohistochemistry of paraffin-embedded Human colorectal cancer tissue using ml124190(USP3 Antibody) at dilution 1/50, on the right is treated with fusion protein. (Original magnification: ×200)

Western blotting

Predicted band size:59 kDa
Positive control:293T cell lysate
Recommended dilution: 500-2000

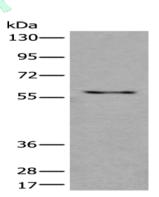
Gel: 8%SDS-PAGE

Lysate: 40 µg

Lane: 293T cell lysate

Primary antibody: ml124190(USP3 Antibody) at dilution 1/450 Secondary antibody: Goat anti rabbit IgG at 1/8000 dilution

Exposure time: 50 seconds



ELISA

Recommended dilution: 5000-10000

联系电话: 4008-898-798, 021-61725725

联系QQ: 2881505695, 2881505696

邮箱: mlbio cn@yeah.net

网址: www.mlbio.cn