

Anti-MAPRE3 antibody

Cat. No. ml222265

Package 25 μl/100 μl/200 μl

Storage -20°C, pH7.4 PBS, 0.05% NaN3, 40% Glycerol

Product overview

Description Anti-MAPRE3 rabbit polyclonal antibody

Applications ELISA, WB, IHC

Immunogen Fusion protein of human MAPRE3

Reactivity Human, Mouse, Rat

Content 0.4 mg/ml

Host species Rabbit

Ig class Immunogen-specific rabbit IgG

Purification Antigen affinity purification

Target information

Symbol MAPRE3

Full name microtubule-associated protein, RP/EB family, member 3



Synonyms EB3; RP3; EBF3; EBF3-S

Swissprot Q9UPY8

Target Background

The protein encoded by this gene is a member of the RP/EB family of genes. The protein localizes to the cytoplasmic microtubule network and binds APCL, a homolog of the adenomatous polyposis coli tumor suppressor gene.



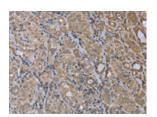
Applications

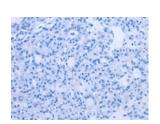
Immunohistochemistry

Predicted cell location: Cytoplasm

Positive control: Human thyroid cancer

Recommended dilution: 25-100





Good elisakit producer

The image on the left is immunohistochemistry of paraffin-embedded Human thyroid cancer tissue using ml222265(MAPRE3 Antibody) at dilution 1/20, on the right is treated with fusion protein. (Original magnification: ×200)

Western blotting

Predicted band size:32 kDa

Positive control:Human fetal brain and mouse brain tissue

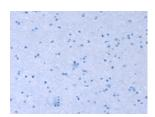
Recommended dilution: 500-2000

Predicted cell location: Cytoplasm

Positive control: Human brain

Recommended dilution: 25-100





The image on the left is immunohistochemistry of paraffin-embedded Human brain tissue using ml222265(MAPRE3 Antibody) at dilution 1/20, on the right is treated with fusion protein. (Original magnification: ×200)



Gel: 8%SDS-PAGE

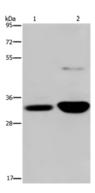
Lysate: 40 µg

Lane 1-2: Human fetal brain tissue, mouse brain tissue

Primary antibody: ml222265(MAPRE3 Antibody) at dilution 1/500

Secondary antibody: Goat anti rabbit IgG at 1/8000 dilution

Exposure time: 30 seconds



ELISA

Recommended dilution: 2000-5000

联系电话: 4008-898-798, 021-61725725

联系QQ: 2881505695, 2881505696

邮箱: mlbio_cn@yeah.net

网址: www.mlbio.cn