

# Anti-THNSL1 antibody

**Cat. No.** ml225667

Package 25  $\mu$ l/100  $\mu$ l/200  $\mu$ l

**Storage** -20°C, pH7.4 PBS, 0.05% NaN3, 40% Glycerol

**Product overview** 

**Description** Anti-THNSL1 rabbit polyclonal antibody

Applications ELISA, WB, IHC

Immunogen Fusion protein of human THNSL1

Reactivity Human, Mouse

Content 0.78 mg/ml

Host species Rabbit

Ig class Immunogen-specific rabbit IgG

Purification Antigen affinity purification

**Target information** 

Symbol THNSL1

Full name threonine synthase like 1



Synonyms TSH1

Swissprot Q8IYQ7

### **Target Background**

THNSL1 (threonine synthase-like 1), also known as TSH1, is a 743 amino acid member of the serine/threonine dehydratase family. Expressed primarily in brain and endocrine glands, THNSL1 is thought to function as a pyridoxal-5'-phosphate (PLP)-dependent enzyme that uses pyridoxal phosphate as a cofactor. THNSL1 shares similarity with bacterial threonine synthases (which synthesize threonine from aspartic acid), suggesting that THNSL1 may have once participated in de novo threonine synthesis within the body, but has since lost its original metabolic role.



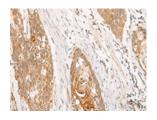
### **Applications**

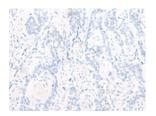
# **Immunohistochemistry**

Predicted cell location: Nucleus

Positive control: Human esophagus cancer

Recommended dilution: 50-300





The image on the left is immunohistochemistry of paraffin-embedded Human esophagus cancer tissue using ml225667(THNSL1 Antibody) at dilution 1/45, on the right is treated with fusion protein. (Original magnification: ×200)

#### Western blotting

Predicted band size:83 kDa

Positive control:K562 and 231 cell lysates

Recommended dilution: 200-1000





Gel: 8%SDS-PAGE

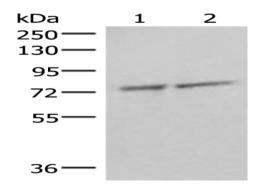
Lysate: 40 µg

Lane 1-2: K562 and 231 cell lysates

Primary antibody: ml225667(THNSL1 Antibody) at dilution 1/350

Secondary antibody: Goat anti rabbit IgG at 1/8000 dilution

Exposure time: 1 minute



## **ELISA**

Recommended dilution: 5000-10000

联系电话: 4008-898-798, 021-61725725

联系QQ: 2881505695, 2881505696

邮箱: mlbio\_cn@yeah.net

网址: www.mlbio.cn