

订购热线: 4008-898-798

Anti-TAGLN antibody

Cat. No. ml123178

Package 25 μl/100 μl/200 μl

Storage -20°C, pH7.4 PBS, 0.05% NaN3, 40% Glycerol

Product overview

Description Anti-TAGLN rabbit polyclonal antibody

Applications ELISA, IHC

Immunogen Fusion protein of human TAGLN

ReactivityHuman, RatContent0.3 mg/mlHost speciesRabbit

Ig classImmunogen-specific rabbit IgGPurificationAntigen affinity purification

Target information

Symbol TAGLN Full name transgelin

Synonyms SM22; SMCC; TAGLN1; WS3-10

Swissprot Q01995

Target Background

The protein encoded by this gene is a transformation and shape-change sensitive actin cross-linking/gelling protein found in fibroblasts and smooth muscle. Its expression is down-regulated in many cell lines, and this down-regulation may be an early and sensitive marker for the onset of transformation. A functional role of this protein is unclear. Two transcript variants encoding the same protein have been found for this gene.



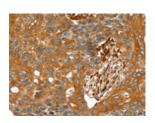
订购热线: 4008-898-798

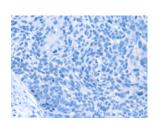
Applications

Immunohistochemistry

Predicted cell location: Cytoplasm Positive control: Human esophagus cancer

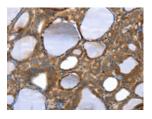
Recommended dilution: 25-100

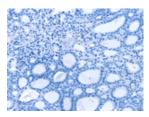




The image on the left is immunohistochemistry of paraffin-embedded Human esophagus cancer tissue using ml123178(TAGLN Antibody) at dilution 1/30, on the right is treated with fusion protein. (Original magnification: ×200)

Predicted cell location: Cytoplasm Positive control: Human thyroid cancer Recommended dilution: 25-100





The image on the left is immunohistochemistry of paraffin-embedded Human thyroid cancer tissue using ml123178(TAGLN Antibody) at dilution 1/30, on the right is treated with fusion protein. (Original magnification: ×200)

ELISA

Recommended dilution: 2000-5000

联系电话: 4008-898-798, 021-61725725

联系QQ: 2881505695, 2881505696

邮箱: mlbio_cn@yeah.net 网址: www.mlbio.cn