

订购热线: 4008-898-798

Anti-CASK antibody

Cat. No. ml124416

Package 25 μl/100 μl/200 μl

Storage -20°C, pH7.4 PBS, 0.05% NaN3, 40% Glycerol

Product overview

Description Anti-CASK rabbit polyclonal antibody

Applications ELISA, IHC

Immunogen Fusion protein of human CASK

Reactivity Human, Mouse, Rat

Content 0.9 mg/ml **Host species** Rabbit

Ig classImmunogen-specific rabbit IgGPurificationAntigen affinity purification

Target information

Symbol CASK

Full name calcium/calmodulin dependent serine protein kinase

Synonyms CMG; FGS4; LIN2; TNRC8; CAGH39; CAMGUK; MICPCH; MRXSNA

Swissprot O14936

Target Background

This gene encodes a calcium/calmodulin-dependent serine protein kinase. The encoded protein is a MAGUK (membrane-associated guanylate kinase) protein family member. These proteins are scaffold proteins and the encoded protein is located at synapses in the brain. Mutations in this gene are associated with FG syndrome 4, mental retardation and microcephaly with pontine and cerebellar hypoplasia, and a form of X-linked mental retardation. Multiple transcript variants encoding different isoforms have been found for this gene.



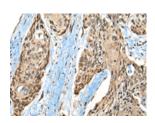
订购热线: 4008-898-798

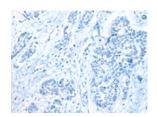
Applications

Immunohistochemistry

Predicted cell location: Cytoplasm and Nucleus Positive control: Human esophagus cancer

Recommended dilution: 50-300





The image on the left is immunohistochemistry of paraffin-embedded Human esophagus cancer tissue using ml124416(CASK Antibody) at dilution 1/65, on the right is treated with fusion protein. (Original magnification: ×200)

ELISA

Recommended dilution: 5000-10000

联系电话: 4008-898-798, 021-61725725

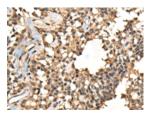
联系QQ: 2881505695, 2881505696

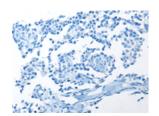
邮箱: mlbio_cn@yeah.net 网址: www.mlbio.cn

Predicted cell location: Cytoplasm and Nucleus

Positive control: Human ovarian cancer

Recommended dilution: 50-300





The image on the left is immunohistochemistry of paraffin-embedded Human ovarian cancer tissue using ml124416(CASK Antibody) at dilution 1/65, on the right is treated with fusion protein. (Original magnification: ×200)